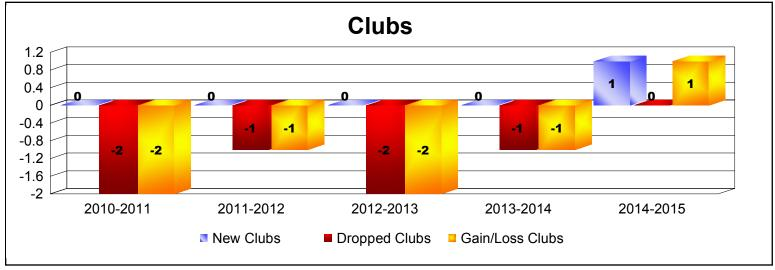
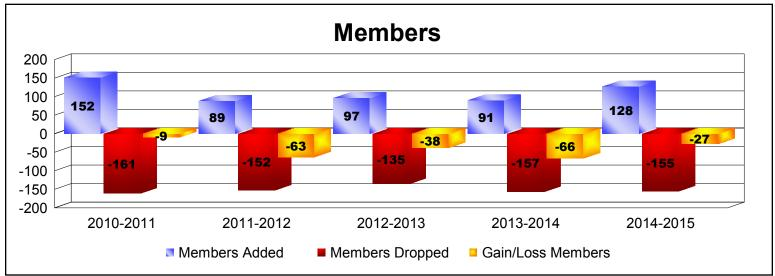
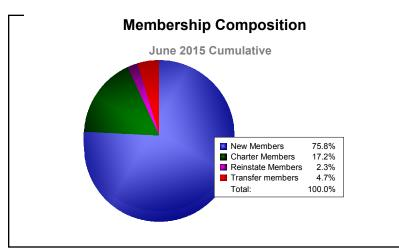
District A 2

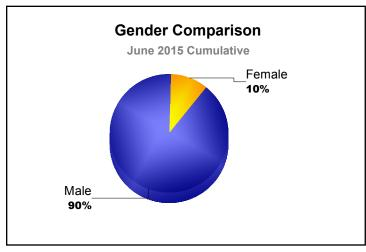
As of June 2015 Cumulative

Year	New Clubs	Dropped Clubs	Gain/ Loss Clubs	New Members	Charter Members	Reinstate Members	Transfer Members	Total Member Added	Total Members Dropped	Gain/ Loss Members
2010-2011	0	-2	-2	134	3	2	13	152	-161	-9
2011-2012	0	-1	-1	76	0	2	11	89	-152	-63
2012-2013	0	-2	-2	80	0	6	11	97	-135	-38
2013-2014	0	-1	-1	74	0	6	11	91	-157	-66
2014-2015	1	0	1	97	22	3	6	128	-155	-27
Average	0	-1	-1	92	5	4	10	111	-152	-41









MBR0065 Page 1 of 1 7/23/2015 9:08:06AM